1st Quarter FY2010 Consolidated Financial Results

Internet Initiative Japan

Internet Initiative Japan Inc. 2010.8.13

Ongoing Innovation

© 2010 Internet Initiative Japan Inc.

Agenda

I. Summary of 1Q FY2010 Financial Results

II. Consolidated Financial Results for 1Q FY2010

III. Reference Materials

I. Summary of 1Q FY2010 Financial Results

≪1Q FY2010 Financial Results ≫

- Revenue
- Gross margin
- Operating Income
- Income before Income Tax Expense
- Net Income Attributable to IIJ

JPY 15,813 million (down 0.1 % YoY) JPY 3,025 million (up 0.9 % YoY) JPY 266 million (down 24.3 % YoY) JPY 279 million (down 6.9 % YoY) JPY 247 million (up 36.8 % YoY)

Connectivity and outsourcing service revenue increased 2.0%, SI revenue decreased 4.7% YoY

- > Outsourcing service revenue continuously increased such as email related, security related & data center related services.
- Systems operation and maintenance revenue decreased 10.8% YoY mainly due to the scale-down of a contract form a certain large client. Systems construction revenue increased 11.5% YoY with carried over projects from 4Q09.
- Orders received of systems construction increased 22.3% YoY. Systems construction demands are gradually recovering compared to FY2009.
- Our 1Q profit level are low. While revenues are seasonally low, expenses generally increases at the beginning of the fiscal year
 - > Number of employees as of June 2010 increased by 67 personnel YoY. Hired 60 newly graduates in April 2010.

Inquiries and contracts for our cloud computing service "IIJ GIO" has started out good

- > Cloud-based application services such as email service gradually increased.
- > We will enhance IIJ GIO's competitiveness by broadening service line-ups and cost reduction.
- > Expect to contribute to revenue in 2-3 years.

• To acquire WAN and other domestic network outsourcing business from AT&T Japan

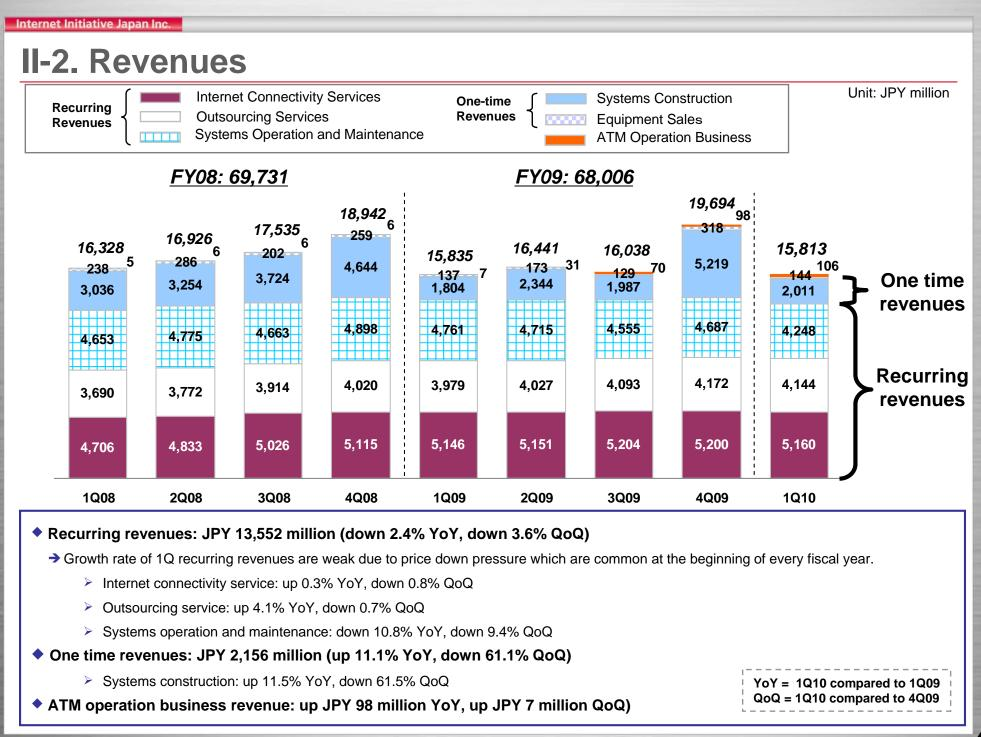
(announced June 1, 2010)

- > Planning on acquiring the stock of the newly established subsidiary from AT&T on Sep. 1, 2010 (planned)
- > Planned acquisition price: JPY9,170 million (Plan to use its own cash and short-term bank borrowings)
- > We expect to expand the scale of our business through this acquisition by:
 - (1) expanding client bases from 6,500 clients to 7,800 clients, (2) enhancing cross-selling of services, (3) strengthening our sales force, (4) pursuing global strategy such as in ASIA

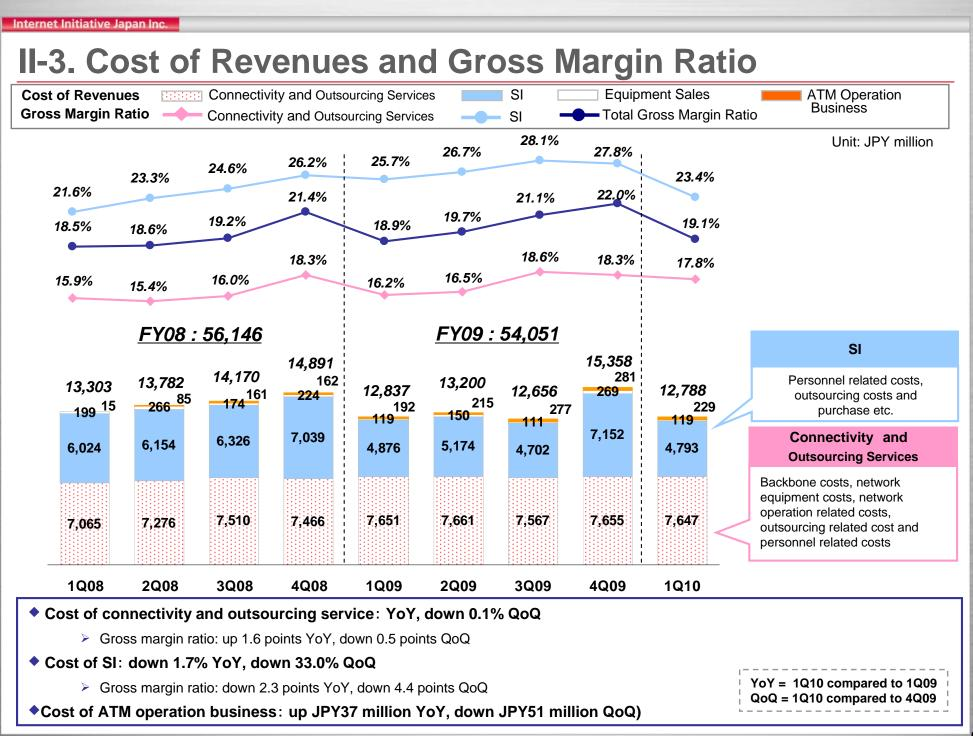
II-1. Consolidated Results for 1Q FY2010

Unit: JPY million

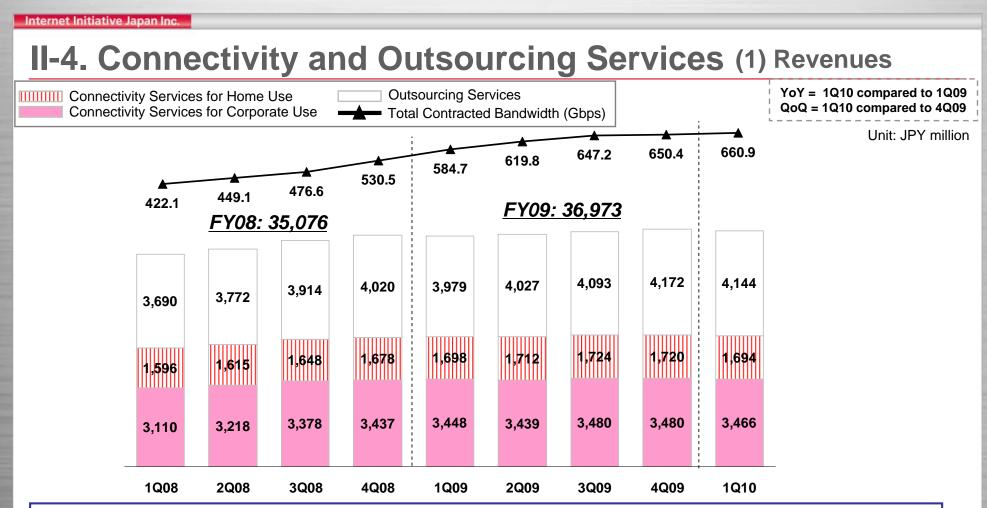
	% of Revenues 1Q10 (10/04~10/6)	% of Revenues 1Q09 (09/04~09/6)	ΥοΥ	
Total Revenues	15.8	15.8	(0.1%) ←	1Q revenues are seasonally low but revenue was in line with original target
Total Costs	^{80.9%} 12.8	81.1% 12.8	(0.4%)	 Gross margin and gross margin ratio
Gross Margin	19.1% 3.0	18.9% 3.0	0.9%	was nearly the same as 1Q09
SG&A/R&D	17.5% 2.8	16.7% 2.6	4.3%←	Personnel related expenses increases annually at the beginning of the fiscal year
Operating Income	1.7% 0.3	2.2% 0.4	(24.3%)	 Operating loss for ATM Operation Business
Income before Income Tax Expense	1.8% 0.3	1.9% 0.3	(6.9%)	1Q10 : JPY161 million (losses) 1Q09 : JPY233 million (losses)
Net Income Attributable to IIJ	1.6% 0.2	1.1% 0.2	36.8%←	 Deferred tax expense 1Q10 : JPY88 million (losses) 1Q09 : JPY186 million (losses)



^{© 2010} Internet Initiative Japan Inc.



^{© 2010} Internet Initiative Japan Inc.



Connectivity service for corporate use: up 0.5% YoY, down 0.4% QoQ


- > QoQ : IP service revenue decreased due to price pressure at the beginning of the fiscal year. IIJ Mobile service revenue increased.
- > Over 1Gbps contracts reached 123 contracts as of June 2010 (up 21 contracts YoY, down 2 contracts QoQ).

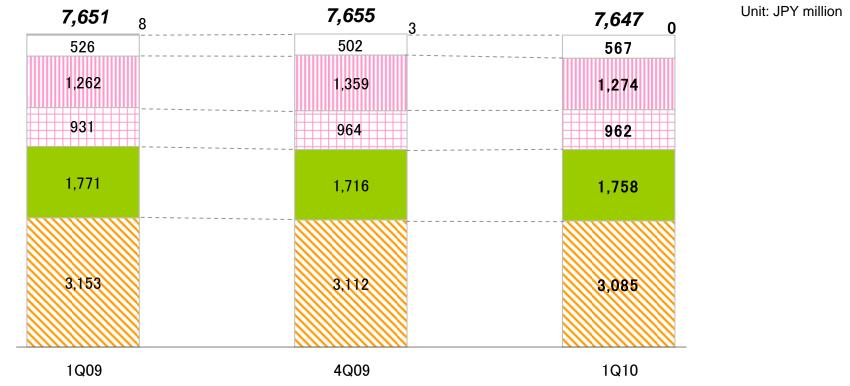
Connectivity service for home use: down 0.2% YoY, down 1.5% QoQ

- > QoQ : OEM service revenue decreased as one of our OEM clients terminated their service as planned. MVNO revenue for home use increased.
- ✓ Mobile service contracts were over 40,000 lines (slight increase QoQ). There was a cancellation from a large client during this first quarter. We are enhancing M2M service this fiscal year in expectation to increase Mobile service contracts.

Outsourcing service: up 4.1% YoY, down 0.7% QoQ

- > QoQ : Decreased are there were one time revenue in 4Q09. Outsourcing services in general are steadily increasing.
- Inquiries for "IIJ GIO" are increasing. Currently, most contracts are for trial use but we are gradually receiving orders for mid to large size contracts such as email related systems. We will enhance IIJ GIO's competitiveness by broadening service line-ups and cost reduction by introducing effective operation and the Module-Type Eco Data Center.

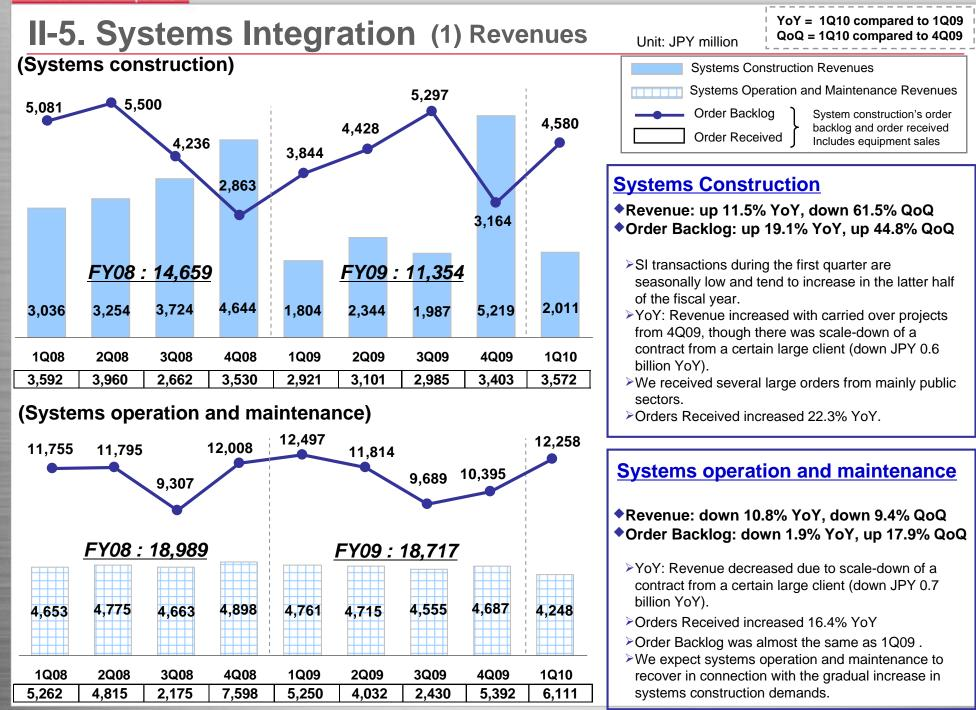




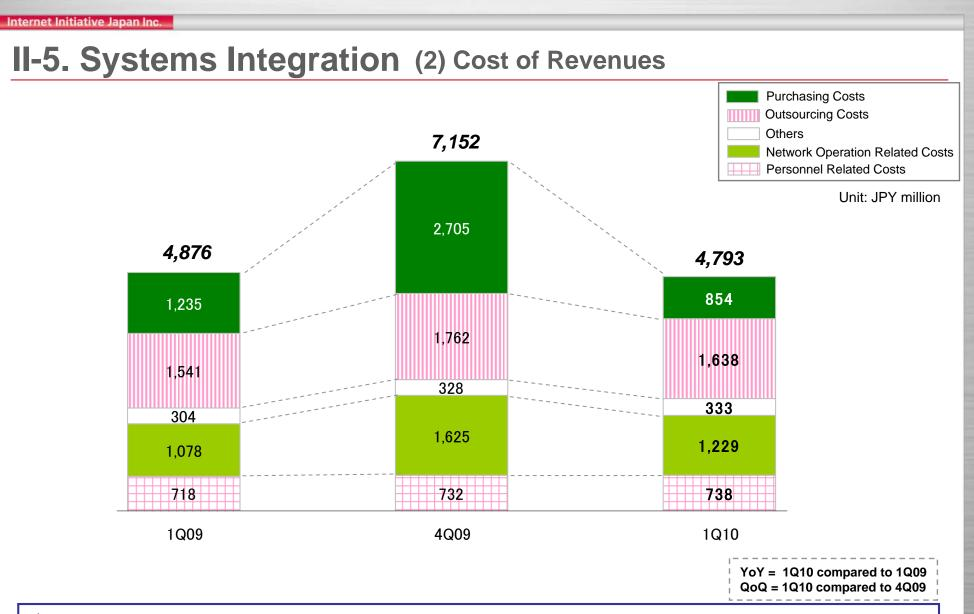
Total cost of connectivity and outsourcing service:

- Costs for 1Q10 are nearly the same as 1Q09 and 4Q09.
- In FY2010, we expect total cost to increase in connection with the increase in revenues. However, we do not expect it would increase rapidly nor largely

YoY = 1Q10 compared to 1Q09QoQ = 1Q10 compared to 4Q09



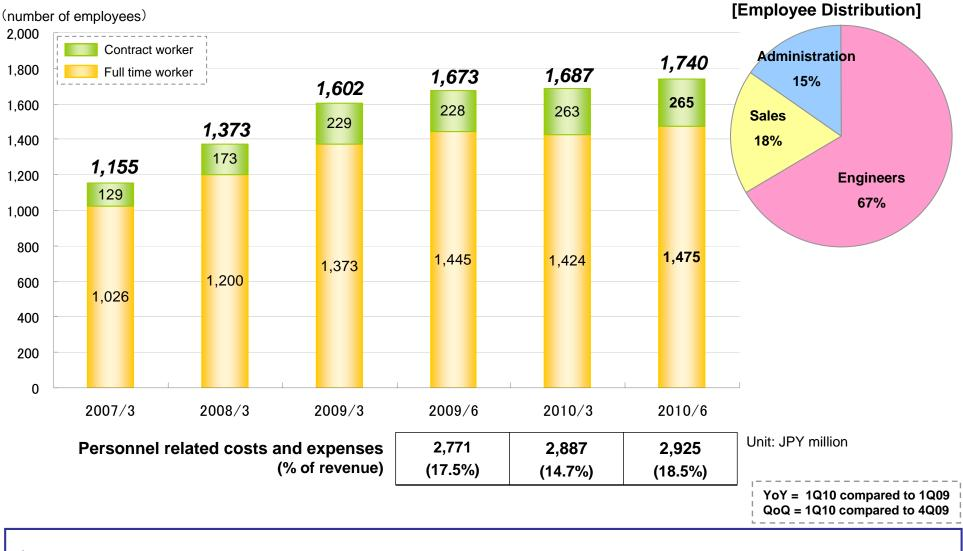
© 2010 Internet Initiative Japan Inc.



Total cost of systems integration: down 1.7% YoY, down 33.0% QoQ

- > YoY: Network operation related costs and outsourcing costs increased while purchasing costs decreased.
- QoQ: Purchasing costs decreased in relation with the decrease in revenues and network operation related costs decreased.
- The number of full-time outsourcing personnel increased in connection with the increase in systems construction orders: 341 people as of June. 2010 (YoY: up 119 personnel. QoQ: up 29 personnel)

II-6. Number of Employees

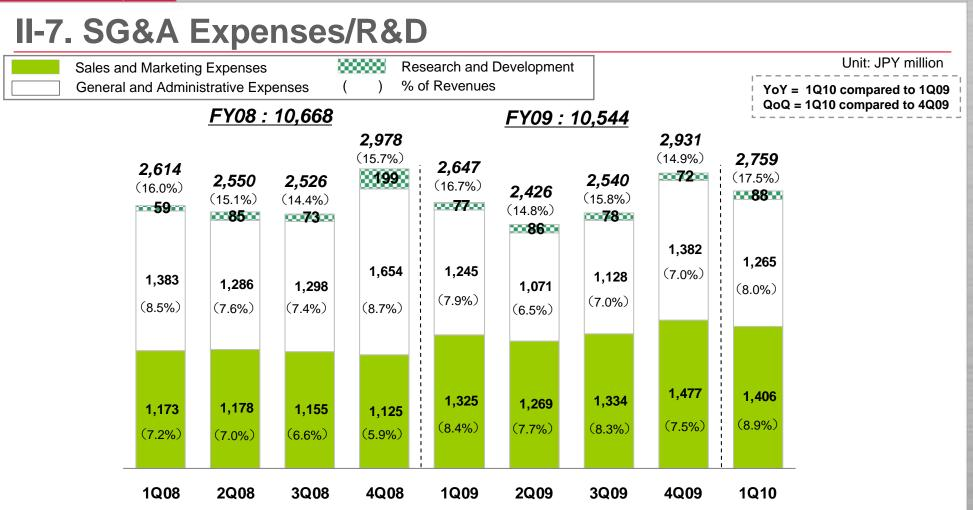


Number of employees as of June 2010: increased 67 personnel YoY, increased 53 personnel QoQ

Hired 60 newly graduates in FY2010 (FY2009: 77 newly graduates, FY2008: 92 newly graduates)

Personnel related cost and expenses: up JPY154 million (up 5.6 %) YoY, up JPY38 million (up 1.3%) QoQ





SG&A/R&D expenses: up 4.3% YoY, down 5.9% QoQ

Sales and marketing expenses:

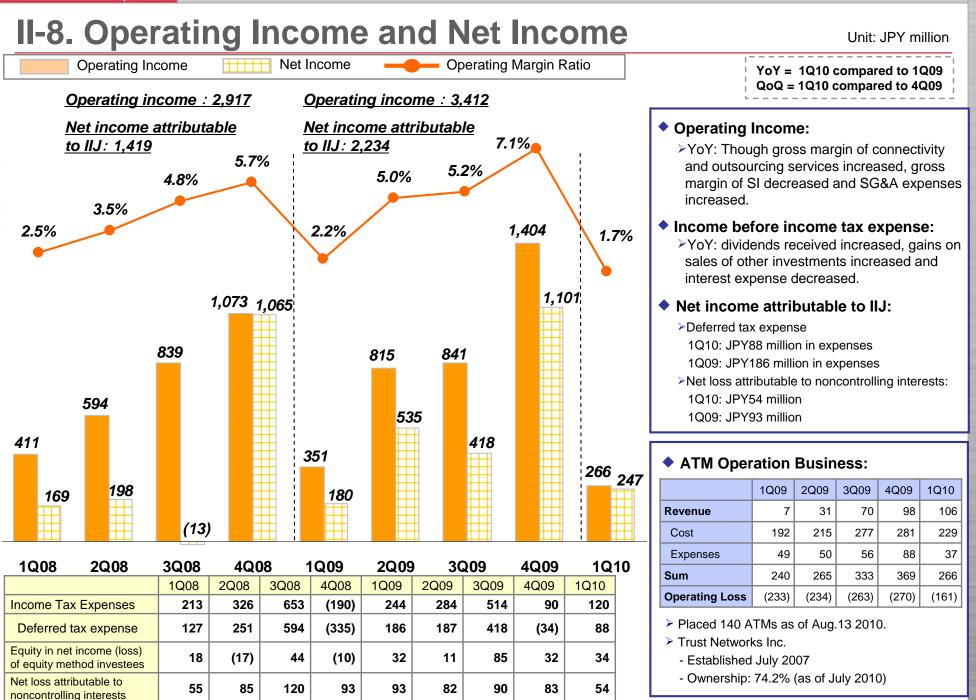
YoY: increase in personnel related costs in relation to the increase in the number of employees. QoQ: while personnel related costs increased, depreciation expenses decreased

General and administrative expenses:

YoY: increase in depreciation expenses.

QoQ: decrease as there were disposal of assets in 4Q09.

SG&A expenses related to ATM operation business: JPY37 million (JPY49 million in 1Q09, JPY88 million in 4Q09) While focusing on starting-up the business, we are executing expense reduction such as outsourcing related expenses



II-9. Consolidated Balance Sheets

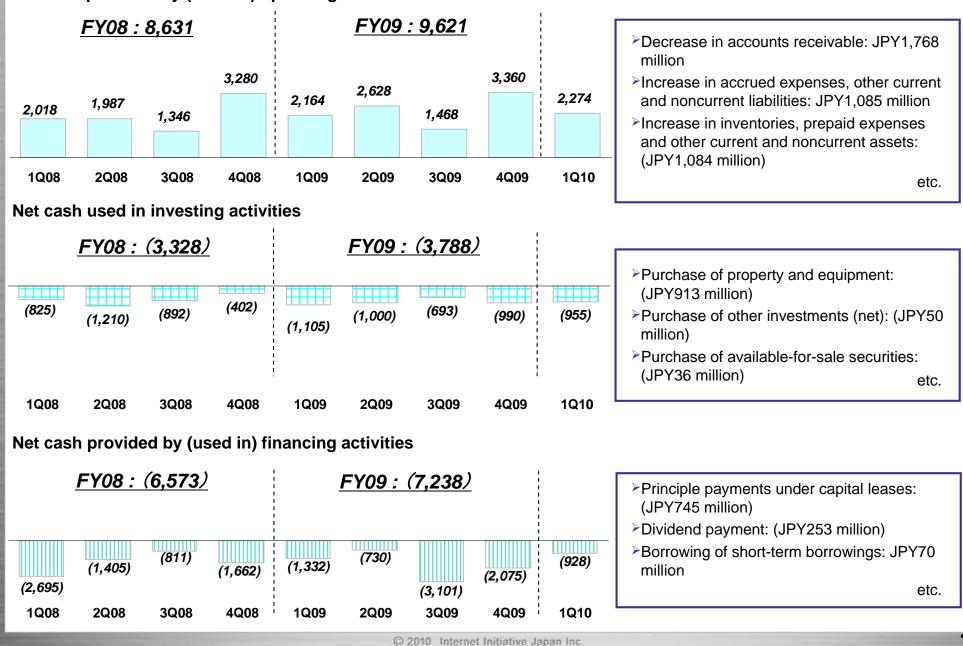
Unit: JPY million

	June 30, 2010	March 31, 2009	Changes	Unit: JP F million
Cash and Cash Equivalents	9,137	8,764	+373	
Accounts Receivable	9,635	11,397	(1,761)	 Decreased in connection to the decrease in on-going SI Projects
Inventories	639	808	(169)]
Prepaid Expenses	3,019	1,593	+1,426	 Payments of bonuses
Deferred tax assets (current)	1,446	1,571	(125)	Nonmarketable equity securities: JPY1,486 million
Other Investments	2,642	2,582	+60	 Available for sale equity securities: JPY888 million
Property and Equipment	13,221	12,970	+251	Others: JPY268 million
Goodwill and Other Intangible Assets	5,375	5,459	(83)	 Non-amortized intangible assets: JPY2,806 million
Deferred tax assets (non-current)	573	685	(112)	- Goodwill: JPY2,614 million - Trademark: JPY192 million
Borrowings (Short-term)	4,520	4,450	+70	Amortized intangible assets: JPY2,560 million
Accumulated Deficit	(16,726)	(16,720)	(6)	- Customer relationships: JPY2,486 million
Accumulated Other Comprehensive Income	144	169	(25)	- Licenses: JPY74 million
Total IIJ Shareholders' Equity	27,288	27,320	(31)	 IIJ Shareholders' equity ratio: 53.7%
Total Assets	50,805	51,115	(310)	

II-10. Consolidated Cash Flows

Unit: JPY million





II-11. Other Financial Data (CAPEX etc.)

CAPEX (Include Capital Lease) FY08 : 7,006 FY09 : 5,584 2,685 1,832 1,831 1,752 1,489 **Adjusted EBITDA** 1,218 1,221 1,124 FY08 : 8,348 658 1,948 1Q08 2Q08 3Q08 4Q08 1Q09 2Q09 3Q09 4Q09 1Q10 1,656 **Depreciation and Amortization** FY09: 5,307 FY08 : 5,431 1,477 1Q08 2Q08 1,372 1,360 1,355 1,354 1,284 1,291 1,251 1,245 +++ 1Q08 2Q08 3Q08 4Q08 1Q09 2Q09 3Q09 4Q09 1Q10

Unit: JPY million

2,777

4Q09

1,517

1Q10

FY09 : 8,718

2,099 2,132

2,550

4Q08

1,711

1Q09

2Q09

3Q09

2,193

3Q08

III-1. Reference: FY2010 Financial Target

Unit: JPY billion (except for Net Income and Cash Dividend per Share)

	FY10 Previous Target (10/4~11/3)	Revised FY10 Target (10/4~11/3)	FY09 Actual (09/4~10/3)	YoY (Revised FY10 to	
Total Revenues	71.0	84.5	68.0	+16.5	24.3%
Operating Income	4.3	4.8	3.4	+1.4	40.7%
Income before Income Tax Expense (Benefit)	3.7	4.1	2.9	+1.2	43.4%
Net Income attributable to IIJ	2.6	3.0	2.2	+0.8	34.3%
Net Income attributable to IIJ per Share	JPY12,837	JPY 14,812	JPY 11,030	-	-
Cash Dividend per Share	JPY2,500 (Annual)	JPY 2,500 (Annual)	JPY 2,250 (Annual)	+250	11.1%

Revised on June 1, 2010. As announced on, we have agreed to acquire WAN and other domestic network outsourcing business from AT&T Japan.

III-2. Reference: **IIJ Group Companies**

	Company Name		Ownership	Main Business	
Consolidated Subsidiaries	Net Care	Net Care, Inc.		Provides a full range of network operation and management services, from customer support, end-user help desks, monitoring and troubleshooting to integrated management services.	
		Net Chart Japan Inc.	4000/	Provides network construction services, primarily for LANs, such as network installation wiring, installation and set-up of equipment, installation of applications, and operational support.	
	IIJ America	IIJ America Inc.	100%	Provides quality Internet services in the U.S. with a focus on U.Sbased enterprises doing business in the Asia-Pacific region. Also IIJ-A constructs and operates on U.S. Internet backbone network.	
	hiba	hi-ho, Inc.		Supports customer's safe, secure and comfortable Internet life based ISP business for personal users.	
		IIJ Innovation Institute Inc.		An incubation business for the next generation internet. (R&D)	
	Trust Networks	Trust Networks Inc.	74.2%	Operates ATM network systems placed in designated facilities. Receiv commission for each withdrawal transaction from a bank account.	
	GDX	GDX Japan Inc.	62.3%	Building safe, reliable corporate messaging networks and providing message exchange services.	
Equity Method Investees	mp	Internet Multifeed Co.	32%	Provides mutual access with other major ISPs and content distribution services based on Multifeed technology. Also MFEED operates JPNAP, a distributed IX service.	
	i-revo	Internet Revolution, Inc.	30%	Operates a comprehensive portal site that provides various contents, such as SNS, blogs, stunning games, videos, and music.	
	TAIHEICOMPUTER	[₹] Taihei Computer Co., Ltd.	45%	Provides operation of reward point management system	

III-3. Reference: Press Release

Date		1	Press Releases				
FY09		1/19	IIJ Builds Web Infrastructure for Cabinet Office Survey Site using IIJ's Cloud Service				
		1/26	IIJ Introduces DKIM Sender Authentication Technology to the IIJ Post Office Service				
		1/28	IIJ Offers Enterprise PDA with IIJ Mobile Service/Type D				
	4Q -	2/4	IIJ to Absorb Wholly-Owned Subsidiary				
		2/12	IIJ Announces Nine Months Financial Results for FY2009				
		3/4	IIJ Announced Its Proposed Management Team and the Introduction of the Executive Officer System				
		3/23	IIJ-Tech Acquires PCI DSS Certification as Security Standard for Its Own Cloud Services				
	1Q -	4/8	IIJ Obtains US and Japanese Patents for SMFv2				
		4/12	IIJ Introduces New Products to the IIJ SSL Certificate Management Service				
		5/12	IIJ and EC-One Form Alliance in Cloud Computing				
		5/14	IIJ Announces the Construction of Next-Generation Modular Eco-Data Center				
		5/14	IIJ Announces Full Year and Fourth Quarter Results for the Fiscal Year Ended March 31, 2010				
		5/31	IIJ Adds SSL Inspect Option on IIJ Secure Web Gateway Service				
		6/1	IIJ Releases the IIJ GIO Hosting Package Service				
FY10		6/1	IIJ to Acquire Subsidiary from AT&T Japan LLC to make it IIJ's Wholly Owned Subsidiary				
		6/1	IIJ Revises Full-Year Financial Targets for FY2010				
		6/2	GDX Launches Browser Version of GDX Drop Box File Transfer Service				
		6/3	IIJ To Launch Cloud-Based Virtual Desktop Solution: IIJ GIO Remote Office				
		6/28	IIJ Announces the IIJ GIO Storage Service				
		7/13	IIJ Provides IIJ Mobile Service for the CWE-640J M2M-capable W-CDMA Module				
	2Q	7/28	IIJ4U and IIJmio Mail Services for Individuals are Now Compatible with IPv6 Networks				
		8/4	IIJ to Launch IIJ File Server Remote Backup for NetApp Solution				

18

※ Forward-looking Statements

Statements made in this presentation regarding IIJ's or management's intentions, beliefs, expectations, or predictions for the future are forward-looking statements that are based on IIJ's and managements' current expectations, assumptions, estimates and projections about its business and the industry. These forward-looking statements, such as statements regarding revenues and operating and net profitability, are subject to various risks, uncertainties and other factors that could cause IIJ's actual results to differ materially from those contained in any forwardlooking statement. These risks, uncertainties and other factors include: the possibility a decrease of corporate spending or capital expenditure due to depression in Japanese economy and/or corporate earnings decreased; the possibility that less of reliability for our services and loss of business chances due to interrupt or suspend of our services; the possibility an increase over estimate in network rerated cost and outsourcing cost, personnel cost etc.; increase in competition and strong pricing pressure; the recording of an impairment loss as a results of an impairment test on the non-amortized intangible assets such as goodwill; a decline in value and trending value of our holding securities; the amount and timing of the recognition of deferred tax benefits or expenses; and other risks referred to from time to time in IIJ's filings on Form 20-F of its annual report and other filings with the United States Securities and Exchange Commission ("SEC").

